









Founded in 1946, HEINE is a family owned company that is currently under the leadership of the 3rd generation of HEINE family management. For over 60 years we have had a commitment to vertical integration that allows us to control the quality of our products. All HEINE products are designed and manufactured in Germany. This allows us to fulfill our core business philosophy: to provide you with the highest quality instruments. There are cheaper, easier ways to make instruments, however, then they wouldn't last, and they wouldn't be HEINE Quality.

# : What is HEINE Quality, and what does it mean for you?

Quality has become one of the most overused terms today in an effort to sell products. However, few companies define that quality for you in tangible ways that explain the benefits it will bring you. We believe that the value a high quality product brings the user can be categorized in the following three important ways:

## DURABILITY

HEINE products that will work the same way in 5, 10, 15 years, as they did on day one.


## PERFORMANCE

HEINE products will perform to provide you with the most accurate, reliable, and early diagnosis possible.

### FUNCTION

HEINE products will have features that allow the user to adjust the product to optimize the performance in any diagnostic situation.





#### FUNCTION

and red free filter.

## HEINE<sup>®</sup> K 180 Fiber Optic (F.O.) Otoscope

#### Standard fiber optic otoscope.

#### DURABILITY

: High impact polycarbonate construction.

#### PERFORMANCE

: 3X viewing window for clear views of the tympanic membrane.

#### FUNCTION

: Permanently attached swivel viewing window allows for use of instruments.

## HEINE<sup>®</sup> K 180 Ophthalmoscope

## Exceeds medical standards.

#### DURABILITY

: High impact polycarbonate construction.

#### PERFORMANCE

: Precision spherical HEINE optics-reduces corneal reflex.

#### FUNCTION

: 5 aperture settings and red free filter.

## HEINE EN 100<sup>®</sup> Wall Transformer

#### The most reliable wall transformer on the marke

#### DURABILITY

: Unmatched 10 Year service warranty.

## PERFORMANCE

 $\div$  Dedicated ON/OFF switch, for easy cleaning and energy savings.

#### FUNCTION

#### : Meets or exceeds all medical grade power and electrical standards.

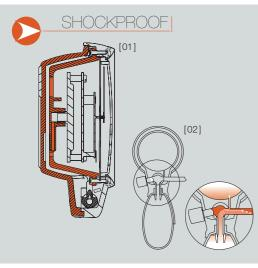
## EN 100 Set Configurations

EN 100 with BETA 400 otoscope and BETA 200 ophthalmo EN 100 with BETA 400 otoscope, BETA 200 ophthalmosco XXL sphyg. and wallboard EN 100 with K 180 otoscope and ophthalmoscope EN 100 with K 180 otoscope and ophthalmoscope, tip disp Desk Charging Sets BETA 400 otoscope, BETA 200 ophthalmoscope instrumer NT 300 well charger K 180 otoscope and ophthalmoscope, 2 rechargeable hand Individual Instrument Heads BETA 400 otoscope head only with twist lock connector K 180 otoscope head only with twist lock connector BETA 200 ophthalmoscope head only with twist lock conne K 180 ophthalmoscope head only with twist lock connecto Wall Mounted Sphygmomanometer GAMMA XXL LF-W sphygmomanometer with adult cuff

## WALL TRANSFORMERS & SETS

et.			

oscope	A-095.12.990 TL
ope, tip dispenser,	
	A-095.12.991 TL
	A-095.12.973 TL
penser, XXL sphyg. and wallboard	A-095.12.700 TL
ent heads, 2 rechargeable handles and	
	A-015.20.422 TL
ndles and NT 300 well charger	A-010.20.422 TL
	B-002.11.400 TL
	B-002.11.550 TL
nector	C-002.30.100 TL
Dr	C-002.30.207 TL
	M-000.09.323



#### SHOCKPROOF

[01] Shockproof double-walled construction with unique manometer protection. The robust double walled construction with a unique triple manometer mount gives ideal protection against shocks, comfortably exceeding both the European EN1060 and the American SP9 tests.

#### AIR PRESSURE DISTRIBUTION SYSTEM

[02] Single-tube construction with an innovative air pressure distribution system. The valve construction provides ideal air pressure conditions to absorb pressure peaks in air flow to the manometer during inflation. This advantage was only possible until now with twin-tube systems.

## HEINE GAMMA<sup>®</sup> G7

### Aluminum alloy construction and precision valve.



: Housing made of aluminum alloy yielding a light weight and extremely durable instrument.

### PERFORMANCE

- : Exclusive air-release valve provides smooth and precise air release.
- : Larger insufflation bulb allows for fast and easy inflation of cuff.

### FUNCTION

- : Ergonomic design.
- : Large diameter scale is easy to read.

## GAMMA G7

complete with adult cuff, in zipper pouch	M-000.09.232
Practice Kit with child, adult and small adult cuff in zipper pouch	M-000.09.554

## HEINE GAMMA® G5

The standard sphygmomanometer.

#### DURABILITY

: Housing made of durable and shock absorbing two component thermoplastic.

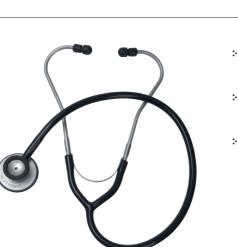
#### PERFORMANCE

- : Exclusive air-release valve provides smooth and precise air release.
- : Larger insufflation bulb allows for fast and easy inflation of cuff.

### FUNCTION

- : Ergonomic design.
- · Large diameter scale is easy to read.

GAMMA G5	
complete with adult cuff, in zipper pouch	M-000.09.230
Practice Kit with child, adult and small adult cuff in zipper pouch	M-000.09.555



## HEINE GAMM

For excellent a

#### DURABILITY : Durable latex free single tubing.

PERFORMANCE

FUNCTION

GAMMA 3.2

## HEINE GAM

#### For the examination of children.

## DURABILITY

: Durable latex free single tubing.

#### PERFORMANCE

: 31mm membrane on diaphragm provides excellent high frequency amplification.

# FUNCTION

## GAMMA 3.3

## HEINE GAMM

## Specially deve

#### DURABILITY : Durable latex free


## PERFORMANCE

- : Exceptional acou
- : Bell and diaphrag

## FUNCTION

- : Fully adjustable b

GAMMA C3









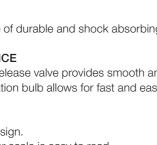


: 5 year warranty

: Latex-Free

Aluminum upper housing

: 10 year warranty





## STETHOSCOPES

1A® 3.2 Acoustic Stethoscope	
coustic performance.	

: 44mm membrane on diaphragm provides excellent high frequency amplification.

: Fully adjustable binaurals for comfort.

M-000.09.942

nation of children
VA® 3.3 Acoustic Stethoscope

: Fully adjustable binaurals for comfort.

M-000.09.943

/IA® C3 Cardio Stethoscope	
eloped for cardiology.	_
e 2 in 1 tube design.	
stic performance, particularly in cardiac frequency range. In design for high and low frequency selection.	
vinaurals for comfort.	

: Includes large and small ear olives.

M-000.09.944



## HEINE DELTA<sup>®</sup> 20 Plus Dermatoscope

with LED Illumination in HEINE Quality – LED<sup>HQ</sup>

Detailed skin surface examination for early diagnosis of malignant melanoma.

## DURABILITY

: HEINE LED HQ illumination has virtually unlimited working life.

## PERFORMANCE

- : HEINE precision optics provide unmatched sharpness and resolution.
- : LEDs provide a homogeneous and bright illumination with accurate color rendering.

## FUNCTION

: Connects to SLR digital cameras for digital documentation.

K-258.10.118
K-258.20.376
K-258.20.420

## HEINE® NC1 Dermatoscope

## Non-Contact Dermatoscope with LED<sup>HQ</sup>

Speed and diagnostic accuracy for the daily demands of a busy practice.

DURABILITY

## PERFORMANCE

excellent depth of field.

## FUNCTION

## NC1 Dermatoscope

with mini 3000 battery Contact plate with sca



[1]

LED NOW IN HEINE QUALITY.

NEW

: Non-contact examination
: LED in HQ
: Optional contact plate




: Polarization

A DELTA 20 PIL

LED NOW IN HEINE QUALITY.



## DERMATOSCOPES



: HEINE LED HQ illumination has virtually unlimited working life.

: Precision HEINE optics provide 6X magnification, a large field of view, and

: Optional contact plate transforms the NC 1 from non-contact [1] to a traditional contact dermatoscope [2] with magnification increasing to 9X.

D-008.78.132
D-000.78.115

NEW





## HEINE<sup>®</sup> LED MicroLight

## Ultra-light Universal Headlight - now with LED<sup>HQ</sup>

Ideal for all clinical applications. A unique custom LED Headlight with the choice of versatile lightweight headband or the high-tech HEINE S-Frame. The high performance LED in combination with precision ground glass impresses with exceptionally bright, white, homogeneous light filling the entire spot edge to edge.

: Compact and Lightweight	
: Coaxial Illumination	
. Up to 40,000 Lux/10" distance	

LED NOW IN HEINE QUALITY.

DURABILITY : LED operating life rated for up to 50,000 hours.

#### PERFORMANCE

: Multiple lens system provides homogeneous illumination of the entire field of view.

#### FUNCTION

- : mPack LL with 17 hours of continuous ON time at full power.
- : Ideal brightness for any procedure with gradual over light intensity.

LED MicroLight	
on S-Frame with mPack LL and plug-in transformer	J-008.31.270
on light weight headband with mPack LL & plug-in transformer	J-008.31.275



## Mounting Options:

## : HEINE S-FRAME®

- : Maximum comfort with a modern, ergonomic design.
- : Malleable temples and nose pad. Can be customized to fit any face perfectly.
- : Innovative materials. Carbon-Kinetium reduces weight (1.7oz together with LED MicroLight).
- : Tough polycarbonate protective lenses.

## • HEINE<sup>®</sup> Lightweight Headband

- : Lightweight (5.8oz together with LED MicroLight.) Ideal for spectacle wearers.
- : Fully-adjustable for width to fit any head.
- : Hygienic and comfortable leather cushions.

Comfortable and secure fit
: Adjustable spot size
: Flexible Power Source Options

## HEINE<sup>®</sup> ML4 LED HeadLight

## Ultra bright coaxial illumination - Now with LED<sup>HQ</sup>

### DURABILITY

: LED operating life rated for up to 50,000 hours.

#### PERFORMANCE

: LED in HQ. The new standard in LED illumination defining optimal light intensity, homogeneity and color rendering.

#### FUNCTION

: Adjustable spot diameter. 1.2" to 3.1" at 16" working distance.

## ML 4 LED Headlight

ML 4 LED headlight on Pro headband with mF ML 4 LED headlight on Pro headband with mF



## HEADLIGHTS

Pack	J-008.31.413
Pack UNPLUGGED	J-008.31.415



## HEINE EL10 LED® Examination Light

## Examination light with LED HQ

LED examination light with an absolutely homogeneous adjustable field of light.

- : Hermetically sealed head. Exclusive sealed head design allows for easy cleaning
- : LED in HQ. The new standard in LED illumination defining optimal light intensity, homogeneity and color rendering.
- : One hand operation. Allows for single hand adjustment of both light intensity
- : Versatile. Wheeled stand, table and wall mounting options for most clinical settings.

EL10 LED Examination Light	
with wall mount	J-008.27.001
with clamp for table-top mounting	J-008.27.002
with wheeled stand, metal base	J-008.27.003



Hermetically sealed head Exclusive sealed head design allows for easy cleaning and disinfection.



## HEINE® HL 1200

### Powerful ultra slin





# HEINE® HL 5000 Examination Light Powerful universal halogen light



PERFORMANCE

HL 5000 examination

on lightweight wheele with wall mount

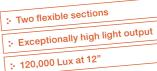
## EXAMINATION LIGHTS

: Economical and long lasting. Halogen bulb last 4,000 hours.

: High light output. Up to 120,000 Lux of light at 12".

: Versatile. Wheeled stand, table and wall mounting options for most clinical settings.

on light	
ed stand, polycarbonate base	J-005.27.108
	J-005.27.102
	J-005.27.104



Examination Light	
n head halogen light	

: Economical and long lasting. Halogen bulb last 4,000 hours.

: Ultra slim head. More freedom of movement and unobstructed view for the examiner.

: Versatile. Wheeled stand, table and wall mounting options for most clinical settings.

n light	
on wall mount	J-005.27.048
ed stand	J-005.27.079

o flexible sections
tra slim head
p to 90,000 Lux at 12"



## • HEINE<sup>®</sup> HR Binocular Loupes

High quality magnification offers multiple benefits for various procedures. From general surgery to basic examinations, loupes offer crisp, clear views while at the same time allowing the user to maintain a more ergonomic and comfortable position.

It is important that you choose the right loupe for your individual requirements to ensure optimal performance.

## • 3 Simple Steps to Your Perfect Loupe

- 1. Choose your magnification. Most of our customers choose an HR 2.5X Binocular Loupe due to the large field of view, excellent depth of field and increased detail.
- 2. Choose your working distance. The visual sharpness of the focal area varies depending on the working field and the size of the user. We offer our loupes for working distances of 13", 16" and 20". For the majority of health professionals a working distance of 16" has proven to be ideal.

Your Height	Working Distance
Short	13"
Average	16"
Tall	20"

3. Choose to add illumination. High quality illumination maximizes the image quality of the loupe. The HEINE LED LoupeLight with homogeneous light spot that evenly fills the entire field of view is the perfect complement to your HEINE loupe.

#### with i-View loupe mount

High quality magnification that utilizes ground optical grade glass with anti-reflective coatings to provide crisp, high resolution images.

#### DURABILITY

Water resistant and dust proof housings.

#### PERFORMANCE

- coatings provide crisp, high resolution images.

#### FUNCTION

- of declination.

HR 2.5 Loupes	
2.5 x 13" with i-view mounting system	C-000.32.355
2.5 x 16" with i-view mounting system	C-000.32.356
2.5 x 20" with i-view mounting system	C-000.32.567
RX lens clip in for prescription eye glasses [1]	C-000.32.309

## HEINE® LED Loupe

## Compact LED Loupe

Multiple lens optical system consisting of four high quality lenses allows for a completely homogeneous illumination of the whole field of view and a clearly defined light spot.

#### DURABILITY


#### PERFORMANCE

defined shadow free light spot.

## FUNCTION

#### LED LoupeLight

LED LoupeLight, mPack LL battery, transformer for i-view loupe mount C-008.32.384







: Crisp, High-Resolution Image

Unique i-View Loupe Mount

NEW

## LOUPES & ILLUMINATION

## HR<sup>®</sup> 2.5 x High Resolution Binocular Loupes

: Ideal field of view and depth of focus for every user due to precise Galilean optical system. Guarantees the ideal working distance for every user. : High quality magnification that utilizes ground optical grade glass with anti-reflective

: Exclusive i-view mounting system allows for a completely adjustable angle

: RX lens clip in for prescription eye glasses. [1]

eLight	
Light – now in LED <sup>HQ</sup>	

: 1W high performance LED with a working life up to 50,000 hours.

: Provides homogeneous illumination of the field of view due to the HEINE precision multiple lens system guarantees an absolutely distortion free image with a clearly

: Adjustable light intensity control reduces unwanted reflections. : mPack LL with 17 hours of continuous ON time at full power.



# : HEINE Warranties

A company makes history and gives a name to outstanding product quality: HEINE.

# FAMILY-OWNED WITH A QUALITY TRADITION SPANNING OVER 60 YEARS.

HEINE is a family owned company, founded in 1946. HEINE has been dedicated to quality since its inception, and continues to be so under the leadership of the 3rd generation of HEINE family management. To HEINE, quality is the complete trust in the performance, reliability, and durability of a product; as well as the service and support that comes with it. Healthcare professionals around the world consider HEINE the premier name for innovative design, performance, quality and overall value. Today, HEINE continues to set the standard by which all other diagnostic instruments are measured.

## ENGINEERING / MANUFACTURING

HEINE is a vertically integrated manufacturing company that controls all aspects of our product quality. Each individual component of a HEINE instrument has to pass its own quality control check prior to assembly. Working in modern production facilities in Germany and Switzerland, HEINE engineers contribute their expertise in optical fibers and glass, special alloys, advanced thermoplastics and other related fields to continually improve HEINE instruments with state-of-the-art concepts, technology and manufacturing techniques. The results of our continuing efforts are innovative designs that enhance diagnostic skills.

## CUSTOMER SERVICE SUPPORT

In addition to our committed sales team, we have a dedicated and knowledgeable Customer Care Department that is ready to help you with any needs you may have. At HEINE, you will always get a live person on the phone to help you with any questions or issues you may have. For assistance, please call 800-367-4872.

## LIFETIME HEINE PRODUCT WARRANTIES

## DEFECTS IN MANUFACTURE

All HEINE Instruments carry a lifetime guarantee against manufacturing defects.

## REPAIR DEPARTMENT

We have Factory Trained Repair Technicians on site in Dover, NH. Turnaround time on repairs is 24-48 hours. For more information on repairs or warranties, please contact us at 800-367-4872 or service@heine-na.com.

HEINE USA Ltd. HEINE Instruments Canada Ltd. 10 Innovation Way · Dover · NH · 03820 Tel: 800.367.4872 Fax: 603-742-7217 www.heine.com · service@heine-na.com

HEINE

Ref. Number: MP001.12-2014